

# SERI Industrial Buy

### Italy | Capital goods

Target Price: Current Price:	EUR9.80 (12.50) EUR4.82	Change in TP: Change in Sales:	-21.6% -33.2% 23E/-62.9% 24E	Bloomberg: SERI IM Free float	Reuters: SERK.MI 36.2%
Up/downside:	103.3%	Change in Adj EBIT:	93.5% 23E/-53.6% 24E	Avg. daily volume (EURm)	0.7
Market data:	30 August 2023	Change in Adj. EPS:	83.2% 23E/-63.2% 24E	YTD abs performance 52-week high/low (EUR)	-8.0% 6.85/3.67

## H1 preview and estimate cuts due to delays

#### Why this report?

SERI will release its H1 results on 21 September. We do not expect to see revenues from Teverola 1, which should be able to sell only c. 20% of its capacity in the latter part of the year. The longer-than-expected ramp-up of Teverola 1, coupled with delays at both Teverola 2 and the P2P project (now seen at full speed no earlier than 2026) prompted us to sharply cut our SERI 2023-25 estimates (revenues by over 50%, EBITDA by 70% on average). We also upped the execution discount from 25% to 30%. We cut our new TP from EUR12.5 to EUR9.8 and reiterate our Buy rating given the large upside.

### **Key findings**

- H1 2023 preview: With still no revenues from Teverola 1, we expect a mid-single-digit decline in the "as is" business, mostly on lower selling prices. EBITDA should remain broadly stable YOY, thanks to lower input costs.
- New Teverola 2 CTO should speed up the investment process. Even assuming first steps by YE 2023, we do not expect the plant to be at full speed before 2026.
- The same is true for P2P, which has recently secured public grants and subsidised financing covering c. 28% and 46% of expected capex, respectively.

#### **Deconstructing the forecasts**

■ We cut 2023E revenues and EBITDA by 33% and 63%, respectively, to factor in delays at Teverola 1. 2024-25E revenues and EBITDA were cut by 65-75%, mostly due to Teverola 2 and P2P project delays.

#### **Investment case**

- Historically active in lead-acid batteries and plastic businesses, SERI is now launching li-ion battery production, also thanks to support from public grants, in the framework of the European Battery Alliance. This should allow the company to make a huge step up in size.
- Li-ion battery demand is expected to grow massively, and SERI's niche and value-added proposition should allow it to remain competitive against Asian giants.
- SERI's business entails a high degree of circularity, more than 50% of input for plastic production is recycled. For lead-acid batteries, the percentage grows to 100%. The challenge for the future is to extend this virtuous cycle to the li-ion batteries.

#### **Catalysts**

- In the short term, successful ramp-up of Teverola 1 capacity.
- On-time development of Teverola 2, with advances in R&D on cell chemistry.
- Potential new projects in plastics recycling.

Equity Research from Kepler Cheuvreux

Release date: 31 August 2023

#### **Niccolo Guido Storer**

Equity Research Analyst +39 02 8550 7209

#### MCap: EUR260.2m

Bloomberg: SERI IM	Reuters: SERK.MI
Free float	36.2%
Avg. daily volume (EURm)	0.7
YTD abs performance	-8.0%
52-week high/low (EUR)	6.85/3.67

FY to 31/12 (EUR)	12/22	12/23E	12/24E		
Sales (m)	192.9	215.7	327.8		
EBITDA adj (m)	17.3	19.4	53.3		
EBIT adj (m)	-4.5	-3.3	29.4		
Net profit adj (m)	-3.3	-6.3	15.7		
Net financial debt (m)	79.0	198.2	255.2		
FCF (m)	-36.0	-119.2	-177.0		
EPS adj. and ful. dil.	-0.06	-0.12	0.29		
Consensus EPS	-0.07	-0.03	0.34		
Net dividend	0.00	0.00	0.00		
FY to 31/12	12/22	12/23E	12/24E		
P/E adj and ful. dil.	na	na	16.6		
EV/EBITDA	32.6	29.1	11.7		
EV/EBIT	na	na	21.2		
FCF yield	-9.4%	-45.8%	-68.0%		
Dividend yield	0.0%	0.0%	0.0%		
ND(F+IFRS16)/EBITDA	6.0	11.5	5.3		
Gearing	55.1%	144.4%	166.9%		
ROIC	-0.8%	-0.7%	4.2%		
EV/IC	2.0	1.4	1.1		
Sector Most Pref.	Sector Least Pref.				
Hexagon	Alfa Lav	al			
KION	Fluidra				
Siemens	Indutra	de			
Valmet	Krones				

### Valuation methodology

- We value SERI using a DCF (WACC: 12.8%, g: 2%), with a 30% discount to fair value to reflect execution risk.
- Teverola 2 is roughly two-thirds of company EV. The remaining one-third is equally split among Teverola 1, P2P project, and business "as is".
- We do not consider market multiples at this stage (contribution of li-ion batteries not reflected in short-term estimates, too few listed peers).

#### **Risks to our rating**

- The main risk is represented by battery prices, which have been steady deflating over the past few years. In our initiation of coverage on SERI, we performed a sensitivity analysis on battery prices.
- High demand for li-ion batteries could raise questions about raw material prices and availability. SERI's agreement with Argentina's Jemse for lithium supply should partially protect the company from these potential threats.
- Some of SERI's lead-acid battery customers are also competitors.

KEPLER CHEUVREUX and the issuer have agreed that KEPLER CHEUVREUX will produce and disseminate investment research on the said issuer as a service to the issuer.

IMPORTANT. Please refer to the back of the report for important information and disclosures.

#### keplercheuvreux.com This research is the product of Kepler Cheuvreux, which is authorised and regulated by the Autorité des Marchés Financiers in France.

Net debt

Reporting date			21 September
Conference call			TBD
Dial in number			TBD
			Source: Kepler Cheuvreux
Table 1: H1 2023 preview			
EURm	H1 2023E	H1 2022A	YOY chg.
Total revenues	91.5	97.6	-6.2%
o/w plastics (gross)	58.5	61.6	-5.0%
o/w batteries (gross)	34.0	36.9	-8.0%
adj. EBITDA	8.8	9.1	-3.0%
%	9.6%	9.3%	
EBIT	(2.0)	(1.9)	5.7%
%	-2.2%	-2.0%	
Net profit	(5.5)	(5.1)	6.7%

120.0

 H1 revenues should total EUR92m, down 6% YOY due to a decline in both plastics and battery businesses, and still no sales from Teverola 1.

119.9

0.1%

Source: Kepler Cheuvreux

- Looking closer, we expect the plastics business to register a mid-single digit drop, with the decline driven by lower selling prices. Volumes should be flattish (with those related to recycled compounds growing).
- We expect the battery business to post a high-single-digit drop. In this case, the trend is also mostly driven by pricing. The division also suffered from a two-month stoppage at the subsidiary Repiombo at the beginning of the year.
- The implied Q2 drop in both the plastics and battery businesses is in the low double-digits.
- EBITDA should hold at around last year's level, thanks to lower cost inflation (energy in particular).
- Net debt should be stable YOY and increase by c. EUR12m versus YE 2022.

### Estimates adjusted to factor in key project delays

With this report we are adjusting our estimates mainly to factor in delays in the firm's main projects, which include:

- Teverola 1: Given that the plant ramp-up is moving forward, we now expect the company to only be able to sell its full capacity in 2024 (versus 2023 previously). For 2023, we now expect the sale of 60MWh (c. 20% of capacity), condensed towards the end of the year. The good news is that pricing in domestic storage (the reference market so far) has been solid (above EUR500/kWh), and this should allow SERI to post a few million euros of EBITDA already in the current year (down from the EUR27m expected previously).
- Teverola 2: Given that the decision on the cell format to be produced has been dragged out, we no longer consider a ramp-up of the plant in 2024 feasible. The hiring of a CTO (Dominique Ligeois, previously the director of process engineering at Northvolt, announced in late June) could speed up the process and we now expect a final decision, with the start of investments, by the end of current year. The start-up of the plant is now expected for late 2025, with full capacity to be reached in 2026.
- P2P project: Also in this case, delays (facility cleanup, funding structure) will arguably result in a one-year delay of the plant start-up, which is now expected to take place in mid-2025 (versus mid-2024). As a reminder, EUR109m of capex for plant construction will be funded with EUR30m in public grants and EUR50m in subsidised financing.

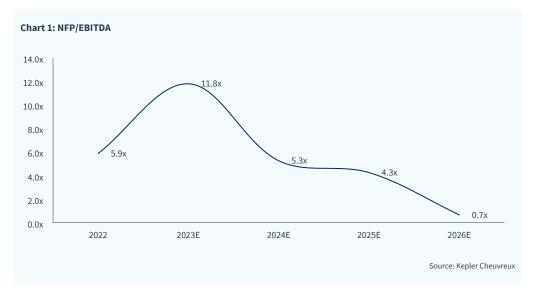
Thus, we make massive changes to our estimates: 2023-25E revenues have been cut by over 50% on average, and EBITDA by 70% on average over the same horizon.

## SERI Industrial Buy | Target Price: EUR9.80

#### Table 2: Estimate changes

	2023E	2023E		2024E	2024E		2025E	2025E	
EURm	Old	New	% chg.	Old	New	% chg.	Old	New	% chg.
Sales	323	216	-33.2%	884	328	-62.9%	1,516	524	-65.4%
EBITDA	51	19	-63.1%	182	53	-70.7%	350	77	-77.9%
%	15.9%	8.8%		20.6%	16.2%		20.6%	14.8%	
EBIT	(52)	(4)	-92.5%	63	29	-53.6%	225	5	-97.7%
%	-16.0%	-1.8%		7.2%	9.0%		7.2%	1.0%	
Net result	(37)	(6)	-83.2%	43	16	-63.2%	151	(4)	nm
Net debt	102	198	94.1%	241	255	5.7%	(6)	304	nm

The change in the phasing of investments will also have an impact on public subsidy disbursements and we now expect SERI to be able to collect the biggest chunk of capex reimbursements in 2026. Thus, the high leverage expected for 2023E (11.8x), and (to a lesser extent) 2024-25E (5.3x and 4.3x, respectively), is not representative of the company's actual indebtedness.



### Valuation update: TP cut from EUR12.5 to EUR9.8

Following our estimate cuts, we have rerun our DCF model on SERI (keeping main parameters unchanged: long-term growth rate at 2%, WACC at 12.8%). We have also raised the execution discount from 25% to 30% as a result of several key project delays, which leads our TP to fall from EUR12.5 to EUR9.8.

Table 3: DCF summary	
EURm	
PV of future cash flows	279.3
PV of terminal value	732.9
Enterprise value	1,012.2
Adj. Net (Debt)/Cash 2023E	(198.2)
Minorities	(81.1)
Pension liabilities	(4.2)
Other net assets/(liabilities)	25.1
Equity value	753.8
Long-term growth rate	2.0%
Outstanding shares (m)	54.0
Equity value ps	14.0
Execution discount	30%
Target price	9.8
	Source: Kepler Cheuvreux

### **Company description**

Known as a lead-acid battery and plastics compound/component manufacturer, SERI has been emerging as one of the leading European li-ion battery producers, with over 8 GWh pipeline to be built thanks to c. EUR0.5bn in public grants in the frame of the Europen Battery Alliance. Other than playing in a structurally growing market, the company has been a champion in circularity of lead, plastics and, in prospect, of lithium. SERI has been listed since 2017 and is controlled by the Civitillo family.

0.0%

10.0%

20.0%

30.0%

40.0%

50.0%

-60.0%

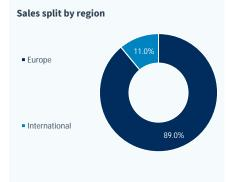
-70.0%

-80.0%

Att. FCF Yield

#### **Key data charts**





#### Sales and EBITDA margin

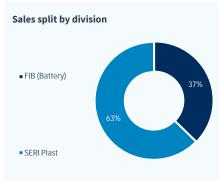


Management

Roberto Maviglia, Chiarman Vittorio Civitillo, CEO

**Key shareholders** Free float Civitillo family Neuberger Berman \*

36.20% 56.40% 7.40%



### FCF and Capex to sales



### **SWOT** analysis

18

Att. FCF (m) (LHS)

#### Strengths

FCF

0.0

-20.0

-40.0

-60.0

-80.0

-100.0

-120.0

-140.0

-160.0

-180.0

-200.0

Integrated along the battery value chain.

19 20 21 22 23E 24E

- Player in the circular economy space.
- Exposure to structurally growing demand.
- M&A track record.

### Weaknesses

- Small scale comprared to largest battery manufacturers.
- Customer Concentration.
- Exposure to old lead-acid technology.
- Limited track record on financial markets.

#### Opportunities

- Lithium project is a game-changer for SERI.
- Tie-ups with tier one battery users.
- Circularity scope potentially enlargeable.
- R&D success on more advanced battery technologies.

### Threats

- Battery price deflation and product obsolescence.
- Raw material price inflation and availability.
- Having competitors as customers.
- Execution risk

4

### **Valuation table**

Market data as of: 30 August 2023

FY to 31/12 (EUR)	12/18	12/19	12/20	12/21	12/22	12/23E	12/24E
Per share data (EUR)							
EPS adjusted	-0.05	0.10	-0.13	0.01	-0.06	-0.12	0.29
% Change		+chg	-chg	+chg	-chg	-chg	+chg
EPS adjusted and fully diluted		0.08	-0.11	0.01	-0.06	-0.12	0.29
% Change			-chg	+chg	-chg	-chg	+chg
EPS reported	0.11	0.03	-0.08	-0.03	-0.08	-0.12	0.29
% Change		-70.4%	-chg	+chg	-chg	-chg	+chg
EPS Consensus						-0.03	0.34
Cash flow per share	0.24	0.65	0.02	0.40	-0.17	0.13	0.21
Book value per share	2.46	2.46	2.36	2.50	2.66	2.54	2.83
DPS		0.00	0.00	0.00	0.00	0.00	0.00
Number of shares, YE (m)	48.1	48.1	48.1	48.3	54.0	54.0	54.0
Nbr of shares, fully diluted, YE (m)	57.0	57.0	57.0	57.2	54.0	54.0	54.0
Share price							
Latest price / year end	2.0	1.6	4.3	9.7	5.2	4.8	4.8
52 week high	5.5	2.8	4.6	10.7	9.9	6.7	
52 week low	2.0	1.4	1.6	4.0	5.0	3.7	
Average price (Year)	3.6	1.8	3.0	7.2	7.0	4.8	4.8
Enterprise value (EURm)							
Market capitalisation	171.4	84.6	143.1	349.9	377.9	260.2	260.2
Net financial debt	25.6	51.6	77.0	75.0	79.0	198.2	255.2
Pension provisions	0.0	0.0	0.0	0.0	0.0	0.0	0.0
IFRS 16 debt	16.0	17.4	19.0	23.0	25.3	25.3	25.3
Market value of minorities				0.0	81.1	81.1	81.1
MV of equity affiliates (net of tax)				0.0	0.0	0.0	0.0
Others				0.0	0.0	0.0	0.0
Enterprise value				447.9	563.2	564.8	621.7
Valuation							
P/E adjusted	na	17.7	na	na	na	na	16.6
P/E adjusted and fully diluted		21.0	na	na	na	na	16.6
P/E consensus						na	14.2
P/BV	1.4	0.7	1.3	2.9	2.6	1.9	1.7
P/CF	14.9	2.7	na	18.3	na	38.1	23.2
Dividend yield (%)		0.0%	0.0%	0.0%	0.0%	0.0%	0.0%
FCF yield (%)	-13.6%	-18.7%	-15.1%	-1.8%	-9.4%	-45.8%	-68.0%
ROE (%)		4.0%	-5.5%	0.4%	-2.5%	-4.5%	10.8%
ROIC (%)		3.1%	-0.7%	0.0%	-0.8%	-0.7%	4.2%
EV/Sales				2.65	2.92	2.62	1.90
EV/EBITDA adj.				21.8	32.6	29.1	11.7
EV/EBIT adj.				na	na	na	21.2
EV/NOPAT				na	na	na	29.8
EV/IC				1.8	2.0	1.4	1.1
ROIC/WACC				0.0	na	na	0.3
EV/IC over ROIC/WACC				na	na	na	3.2

### **Income statement**

FY to 31/12 (EUR)	12/18	12/19	12/20	12/21	12/22	12/23E	12/24E
Sales	129.7	151.0	129.5	169.3	192.9	215.7	327.8
Gross profit							
EBITDA reported	19.0	19.4	3.1	20.1	17.7	18.9	53.3
EBITDA adjusted	15.3	22.1	5.7	20.5	17.3	19.4	53.3
Depreciation and amortisation	-11.5	-12.5	-12.2	-20.2	-21.7	-20.7	-20.7
Goodwill impairment	0.0	0.0	0.0	0.0	0.0	0.0	0.0
Other financial result and associates	-2.5	-0.2	-1.6	-0.8	-0.2	-2.1	-3.2
EBIT reported	4.9	6.7	-10.7	-0.9	-4.1	-3.8	29.4
EBIT adjusted	2.2	10.4	-5.4	0.0	-4.5	-3.3	29.4
Net financial items	-3.6	-3.4	-3.7	-3.8	-5.9	-5.0	-7.3
Associates	0.0	0.0	0.3	0.0	0.0	0.0	0.0
Others	0.0	0.0	0.0	0.0	0.0	0.0	0.0
Earnings before tax	1.3 4.0	3.3	-14.1	-4.7	-9.9	-8.8	22.1
Tax		-1.4	9.8	3.2	5.5	2.6	-6.4
Net profit from continuing op. Net profit from disc. activities	5.3 0.0	1.9 0.0	-4.3 0.0	-1.5 0.0	-4.4 0.0	-6.3 0.0	15.7 0.0
Net profit before minorities	5.3	1.9	-4.3	-1.5	-4.4	-6.3	15.7
Minorities	0.0	-0.3	-4.3	0.0	-4.4	0.0	0.0
Net profit reported	5.3	<b>1.6</b>	- <b>4.1</b>	- <b>1.5</b>	- <b>4.4</b>	- <b>6.3</b>	15.7
Adjustments	-7.6	3.2	-2.3	2.0	1.1	0.0	0.0
Net profit adjusted	-2.2	4.8	-6.4	0.4	-3.3	-6.3	15.7
				00.00/	10.00/	44.00/	50.00/
Sales % Change		16.4%	-14.2%	30.8%	13.9%	11.8%	52.0%
EBITDA reported % Change		1.9%	-84.0%	548.2%	-11.8%	6.8%	181.3%
EBITDA adjusted % Change EBIT reported % Change		44.4%	-74.1%	258.8%	-15.7%	12.5%	174.0%
		36.1% 370.9%	-chg -chg	+chg +chg	-chg	+chg +chg	+chg
EBIT adjusted % Change Earnings before tax % Change		147.4%	-chg	+chg	-chg -chg	+chg	+chg +chg
Net profit from cont. op. % Change		-65.2%	-chg	+chg	-chg	-chg	+chg
Net profit reported % Change		-70.4%	-chg	+chg	-chg	-chg	+chg
Net profit adjusted % Change		+chg	-chg	+chg	-chg	-chg	+chg
Gross profit margin (%)							
EBITDA margin (%)	11.8%	14.6%	4.4%	12.1%	9.0%	9.0%	16.2%
EBIT margin (%)	1.7%	6.9%	-4.2%	0.0%	-2.4%	-1.5%	9.0%
Net profit margin (%)	-1.7%	3.2%	-5.0%	0.2%	-1.7%	-2.9%	4.8%
Tax rate (%)	-302.2%	43.4%	69.5%	68.2%	55.3%	29.0%	29.0%
Payout ratio (%)		0.0%	0.0%	0.0%	0.0%	0.0%	0.0%
EPS reported (EUR)	0.11	0.03	-0.08	-0.03	-0.08	-0.12	0.29
EPS adjusted (EUR)	-0.05	0.10	-0.13	0.01	-0.06	-0.12	0.29
EPS adj and fully diluted (EUR)		0.08	-0.11	0.01	-0.06	-0.12	0.29
DPS (EUR)		0.00	0.00	0.00	0.00	0.00	0.00
EPS reported % Change		-70.4%	-chg	+chg	-chg	-chg	+chg
EPS adjusted % Change		+chg	-chg	+chg	-chg	-chg	+chg
EPS adj and fully diluted % Change DPS % Change			-chg	+chg	-chg	-chg	+chg
Consensus Sales (EURm)						248.5	354.3
Consensus EBITDA (EURm)						26.5	54.6
Consensus EBIT (EURm)						3.3	30.8
Consensus EPS (EUR)						-0.03	0.34

### **Cash flow statement**

							0
FY to 31/12 (EUR)	12/18	12/19	12/20	12/21	12/22	12/23E	12/24E
Net profit before minorities	5.3	1.9	-4.3	-1.5	-4.4	-6.3	15.7
Depreciation and amortisation	11.5	12.5	12.2	20.2	21.7	20.7	20.7
Goodwill impairment	0.0	0.0	0.0	0.0	0.0	0.0	0.0
Change in working capital	-7.9	1.5	-18.2	-2.2	-14.9	-9.7	-28.4
Others	2.5	15.5	11.1	2.7	-11.4	2.1	3.2
Levered post tax CF before capex	11.5	31.3	0.8	19.1	-9.1	6.8	11.2
% Change		171.9%	-97.4%	2263.0%	-chg	+chg	64.5%
Capex	-33.7	-49.9	-23.7	-25.2	-26.9	-126.0	-188.2
Free cash flow	-22.2	-18.6	-22.8	-6.0	-36.0	-119.2	-177.0
% Change		+chg	-chg	+chg	-chg	-chg	-chg
Acquisitions	0.0	0.0	0.0	0.0	0.0	0.0	0.0
Divestments	0.0	0.0	0.0	0.0	0.0	0.0	0.0
Dividend paid	0.0	0.0	0.0	0.0	0.0	0.0	0.0
Share buy back	0.0	0.0	0.0	0.0	0.0	0.0	0.0
Capital increases	0.0	0.0	0.0	8.0	23.0	0.0	0.0
Others	-3.4	-7.4	-2.5	0.0	9.0	0.0	120.0
Change in net financial debt	25.6	26.0	25.3	-2.0	4.0	119.2	57.0
Change in cash and cash equiv.		13.4	16.6	-16.3	5.8	12.5	40.0
Attributable FCF	-23.3	-15.8	-21.7	-6.2	-35.5	-119.2	-177.0
Cash flow per share (EUR)	0.24	0.65	0.02	0.40	-0.17	0.13	0.21
% Change		171.9%	-97.4%	2252.4%	-chg	+chg	64.5%
FCF per share (EUR)	-0.48	-0.33	-0.45	-0.13	-0.66	-2.21	-3.28
% Change		+chg	-chg	+chg	-chg	-chg	-chg
Capex / Sales (%)	26.0%	33.1%	18.3%	14.9%	13.9%	58.4%	57.4%
	000.00/	100 00/	404 70/	101001	101101	000 00/	000 40/

124.8%

11.3%

-3.6%

-1.8%

-1.1%

124.1%

-4.7%

-18.7%

-9.4%

-5.8%

608.9%

3.2%

-55.3%

-45.8%

-20.5%

909.1%

3.4%

-54.0%

-68.0%

-27.6%

Capex / D&A (%) 292.0% 400.6% 194.7% Cash flow / Sales (%) 8.9% 20.7% 0.6% FCF / Sales (%) -17.1% -12.3% -17.6% FCF Yield (%) -13.6% -18.7% -15.1% Unlevered FCF Yield (%)

Market data as of: 30 August 2023

### **Balance sheet**

FY to 31/12 (EUR)	12/18	12/19	12/20	12/21	12/22	12/23E	12/24E
Cash and cash equivalents	8.0	21.4	38.0	21.7	27.5	40.0	80.0
Inventories	35.8	55.4	48.2	63.6	75.8	79.7	113.9
Accounts receivable	44.7	43.6	39.4	37.0	32.3	45.5	70.1
Other current assets	0.0	0.0	9.9	9.3	15.4	10.0	10.0
Current assets	88.5	120.3	135.6	131.6	151.0	175.2	274.0
Tangible assets	38.4	74.3	81.0	79.0	73.5	173.9	336.1
Goodwill	54.4	54.4	54.3	55.0	55.0	55.0	55.0
Other Intangible assets	6.1	7.8	9.3	12.3	18.1	21.8	25.6
Financial assets	0.0	0.0	0.0	0.0	0.0	0.0	0.0
Other non-current assets	28.6	27.1	39.1	46.0	55.3	56.7	58.1
Non-current assets	127.5	163.6	183.8	192.3	202.0	307.3	474.8
Short term debt	8.0	15.0	21.0	58.1	38.3	15.0	15.0
Accounts payable	32.6	45.1	37.8	47.9	46.5	48.6	79.1
Other short term liabilities	4.9	12.3	0.0	0.0	0.0	0.0	0.0
Current liabilities	45.5	72.4	58.8	106.0	<b>84.8</b>	63.6	94.1
Long torm dobt	25.6	E9 0	94.0	38.7	60.2	222.2	320.2
Long term debt	25.6	58.0 0.0	94.0 0.0	38.7 0.0	68.3 0.0	223.2 0.0	320.2
Pension provisions IFRS16 Debt	16.0	17.4	0.0 19.0	23.0	25.3	25.3	25.3
Other long term provisions	0.0	0.0	0.0	23.0	25.3	25.3 0.0	25.3 0.0
Other long term liabilities	8.8	16.1	33.6	35.3	31.1	33.2	156.4
Non-current liabilities	50.4	91.5	<b>146.6</b>	97.0	<b>124.6</b>	281.7	<b>501.8</b>
Non-current liablitles	50.4	91.5	140.0	91.0	124.0	201.1	501.8
Shareholders' equity	118.5	118.4	113.6	120.5	143.5	137.2	152.9
Minority interests	1.6	1.8	0.4	0.4	0.0	0.0	0.0
Total equity	120.1	120.1	114.0	120.9	143.5	137.2	152.9
Balance sheet total	216.0	284.0	319.3	323.9	353.0	482.5	748.8
% Change		31.5%	12.4%	1.4%	9.0%	36.7%	55.2%
Book value per share (EUR)	2.46	2.46	2.36	2.50	2.66	2.54	2.83
% Change		-0.1%	-4.1%	5.6%	6.5%	-4.4%	11.4%
Net financial debt	25.6	51.6	77.0	75.0	79.0	198.2	255.2
IFRS16 Debt	16.0	17.4	19.0	23.0	25.3	25.3	25.3
Pension provisions	0.0	0.0	0.0	0.0	0.0	0.0	0.0
Others	0.0	0.0	0.0	0.0	0.0	0.0	0.0
Net debt	41.6	69.0	96.0	98.0	104.3	223.5	280.5
Net fi. debt (+IFRS16) / EBITDA (x)	2.7	3.1	16.8	4.8	6.0	11.5	5.3
Trade working capital	48.0	53.9	49.8	52.7	61.5	76.6	104.9
Net working capital	43.1	41.6	59.8	62.0	76.9	86.6	114.9
NWC/Sales	33.2%	27.5%	46.1%	36.6%	39.9%	40.1%	35.1%
Inventories/sales	27.6%	36.7%	37.2%	37.6%	39.3%	36.9%	34.7%
Invested capital	170.6	205.2	243.5	254.3	278.9	393.9	589.8
Net fin. debt / FCF (x)	-1.2	-2.8	-3.4	-12.4	-2.2	-1.7	-1.4
Gearing (%)	21.3%	43.0%	67.5%	62.1%	55.1%	144.4%	166.9%
Goodwill / Equity (%)	45.3%	45.3%	47.7%	45.5%	38.4%	40.1%	36.0%

## **Research ratings and important disclosures**

The term "KEPLER CHEUVREUX" shall, unless the context otherwise requires, mean each of KEPLER CHEUVREUX and its affiliates, subsidiaries and related companies (see "Regulators" table below).

The investment recommendation(s) referred to in this report was (were) completed on 30/08/2023 15:06 (GMT) and was first disseminated on 31/08/2023 04:42 (GMT).

Unless otherwise stated, all prices are aligned with the "Market Data date" on the front page of this report.

#### Disclosure checklist - Potential conflict of interests

Company Name	ISIN	Disclosure
SERI Industrial	IT0005283640	KEPLER CHEUVREUX and the issuer have agreed that KEPLER CHEUVREUX will produce and disseminate investment
		research on the said issuer as a service to the issuer

#### Organizational and administrative arrangements to avoid and prevent conflicts of interests

KEPLER CHEUVREUX promotes and disseminates independent investment research and have implemented written procedures designed to identify and manage potential conflicts of interest that arise in connection with its research business, which are available upon request. The KEPLER CHEUVREUX research analysts and other staff involved in issuing and disseminating research reports operate independently of KEPLER CHEUVREUX Investment Banking business. Information barriers and procedures are in place between the research analysts and staff involved in securities trading for the account of KEPLER CHEUVREUX or clients to ensure that price sensitive information is handled according to applicable laws and regulations.

It is Kepler Cheuvreux' policy not to disclose the rating to the issuer before publication and dissemination. Nevertheless, this document, in whole or in part, and with the exclusion of ratings, target prices and any other information that could lead to determine its valuation, may have been provided to the issuer prior to publication and dissemination, solely with the aim of verifying factual accuracy.

Please refer to www.keplercheuvreux.com for further information relating to research and conflict of interest management.

#### Analyst disclosures

The functional job title of the person(s) responsible for the recommendations contained in this report is Equity/Credit Research Analyst unless otherwise stated on the cover.

Name of the Research Analyst(s): Niccolo Guido Storer

**Regulation AC - Analyst Certification:** Each Equity/Credit Research Analyst(s) listed on the front-page of this report, principally responsible for the preparation and content of all or any identified portion of this research report hereby certifies that, with respect to each issuer or security or any identified portion of the report with respect to an issuer or security that the equity research analyst covers in this research report, all of the views expressed in this research report accurately reflect their personal views about those issuer(s) or securities. Each Equity/Credit Research Analyst(s) also certifies that no part of their compensation was, is, or will be, directly or indirectly, related to the specific recommendation(s) or view(s) expressed by that equity research analyst in this research report.

Each Equity/Credit Research Analyst certifies that he is acting independently and impartially from KEPLER CHEUVREUX shareholders, directors and is not affected by any current or potential conflict of interest that may arise from any KEPLER CHEUVREUX activities.

**Analyst Compensation:** The research analyst(s) primarily responsible for the preparation of the content of the research report attest that no part of the analyst's(s') compensation was, is or will be, directly or indirectly, related to the specific recommendations expressed by the research analyst(s) in the research report. The research analyst's(s') compensation is, however, determined by the overall economic performance of KEPLER CHEUVREUX.

**Registration of non-US Analysts:** Unless otherwise noted, the non-US analysts listed on the front of this report are employees of KEPLER CHEUVREUX, which is a non-US affiliate and parent company of Kepler Capital Markets, Inc. a SEC registered and FINRA member broker-dealer. Equity/Credit Research Analysts employed by KEPLER CHEUVREUX, are not registered/qualified as research analysts under FINRA/NYSE rules, may not be associated persons of Kepler Capital Markets, Inc. and may not be subject to NASD Rule 2711 and NYSE Rule 472 restrictions on communications with covered companies, public appearances, and trading securities held by a research analyst account.

#### **Research ratings**

A	E
61%	66%
30%	28%
6%	0%
3%	6%
100%	100%
	30% 6% 3%

A: % of all research recommendations

 $\mathsf{B}:\%$  of issuers to which material services of investment firms are supplied

#### 12 months rating history

The below table shows the history of recommendations and target prices changes issued by KEPLER CHEUVREUX research department (Equity and Credit) over a 12 months period.

Company Name	Date	<b>Business Line</b>	Rating	Target Price	<b>Closing Price</b>
SERI Industrial (EUR)	20/10/2022 05:04	Equity Research	Buy	12.00	5.26
	02/01/2023 05:36	Equity Research	Buy	12.50	5.24

Credit research does not issue target prices. Left intentionally blank.

Please refer to the following link https://research.keplercheuvreux.com/disclosure/stock/ for a full list of investment recommendations issued over the last 12 months by the author(s) and contributor(s) of this report on any financial instruments.

#### **Equity research**

#### **Rating system**

KEPLER CHEUVREUX equity research ratings and target prices are issued in absolute terms, not relative to any given benchmark. A rating on a stock is set after assessing the twelve months expected upside or downside of the stock derived from the analyst's fair value (target price) and in the light of the risk profile of the company. Ratings are defined as follows:

Buy: The minimum expected upside is 10% over next 12 months (the minimum required upside could be higher in light of the company's risk profile).

Hold: The expected upside is below 10% (the expected upside could be higher in light of the company's risk profile).

**Reduce:** There is an expected downside.

Accept offer: In the context of a total or partial take-over bid, squeeze-out or similar share purchase proposals, the offer price is considered to be fairly valuing the shares.

Reject offer: In the context of a total or partial take-over bid, squeeze-out or similar share purchase proposals, the offered price is considered to be undervaluing the shares.

**Under review:** An event occurred with an expected significant impact on our target price and we cannot issue a recommendation before having processed that new information and/or without a new share price reference.

Not rated: The stock is not covered.

Restricted: A recommendation, target price and/or financial forecast is not disclosed further to compliance and/or other regulatory considerations.

Due to share prices volatility, ratings and target prices may occasionally and temporarily be inconsistent with the above definition.

#### Valuation methodology and risks

Unless otherwise stated in this report, target prices and investment recommendations are determined based on fundamental research methodologies and relies on commonly used valuation methodologies such as Discounted Cash Flow (DCF), valuation multiples comparison with history and peers, Dividend Discount Model (DDM).

Valuation methodologies and models can be highly dependent on macroeconomic factors (such as the price of commodities, exchange rates and interest rates) as well as other external factors including taxation, regulation and geopolitical changes (such as tax policy changes, strikes or war). In addition, investors' confidence and market sentiment can affect the valuation of companies. The valuation is also based on expectations that might change rapidly and without notice, depending on developments specific to individual industries. Whichever valuation method is used there is a significant risk that the target price will not be achieved within the expected timeframe.

Unless otherwise stated, models used are proprietary. Additional information about the proprietary models used in this report is accessible on request.

KEPLER CHEUVREUX' equity research policy is to update research rating when it deems appropriate in the light of new findings, markets development and any relevant information that can impact the analyst's view and opinion.

#### Regulators

Location	Regulator	Abbreviation AMF
KEPLER CHEUVREUX S.A - France	Autorité des Marchés Financiers	
KEPLER CHEUVREUX, Sucursal en España	Comisión Nacional del Mercado de Valores	CNMV
KEPLER CHEUVREUX, Frankfurt branch	Bundesanstalt für Finanzdienstleistungsaufsicht	BaFin
KEPLER CHEUVREUX, Milan branch	Commissione Nazionale per le Società e la Borsa	CONSOB
KEPLER CHEUVREUX, Amsterdam branch	Autoriteit Financiële Markten	AFM
Kepler Capital Markets SA - Switzerland, Zurich branch	Swiss Financial Market Supervisory Authority	FINMA
Kepler Capital Markets, Inc.	Financial Industry Regulatory Authority	FINRA
KEPLER CHEUVREUX, London branch	Financial Conduct Authority	FCA
KEPLER CHEUVREUX, Vienna branch	Austrian Financial Services Authority	FMA
KEPLER CHEUVREUX, Stockholm Branch	Finansinspektionen	FI
KEPLER CHEUVREUX Oslo Branch	Finanstilsynet	NFSA
KEPLER CHEUVREUX, Bruxelles Branch	Autorité des Services et Marchés Financiers	FSMA

KEPLER CHEUVREUX is authorised and regulated by both Autorité de Contrôle Prudentiel and Autorité des Marchés Financiers.

## Legal and disclosure information

#### **Other disclosures**

#### This product is not for distribution to retail clients.

MIFID 2 WARNING: We remind you that pursuant to MiFID 2, it is your responsibility, as a recipient of this research document, to determine whether or not your firm is impacted by the provisions of the Directive 2014/65/EU of the European Parliament and of the Council of 15 May 2014 on markets in financial instruments ("MiFID 2") regarding the unbundling of research and execution (the "MiFID 2 Research Rules"). For any request on the provision of research documents, please send an email to crystal.team@keplercheuvreux.com.

The information contained in this publication was obtained from various publicly available sources believed to be reliable, but has not been independently verified by KEPLER CHEUVREUX. KEPLER CHEUVREUX does not warrant the completeness or accuracy of such information and does not accept any liability with respect to the accuracy or completeness of such information, except to the extent required by applicable law.

#### This publication is a brief summary and does not purport to contain all available information on the subjects covered. Further information may be available on request.

This publication is for information purposes only and shall not be construed as an offer or solicitation for the subscription or purchase or sale of any securities, or as an invitation, inducement or intermediation for the sale, subscription or purchase of any securities, or for engaging in any other transaction.

Any opinions, projections, forecasts or estimates in this report are those of the author only, who has acted with a high degree of expertise. They reflect only the current views of the author at the date of this report and are subject to change without notice. KEPLER CHEUVREUX has no obligation to update, modify or amend this publication or to otherwise notify a reader or recipient of this publication in the event that any matter, opinion, projection, forecasts or estimate contained herein, changes or subsequently becomes inaccurate, or if research on the subject company is withdrawn. The analysis, opinions, projections, forecasts and estimates expressed in this report were in no way affected or influenced by the issuer. The author of this publication benefits financially from the overall success of KEPLER CHEUVREUX.

The investments referred to in this publication may not be suitable for all recipients. Recipients are urged to base their investment decisions upon their own appropriate investigations that they deem necessary. Any loss or other consequence arising from the use of the material contained in this publication shall be the sole and exclusive responsibility of the investor and KEPLER CHEUVREUX accepts no liability for any such loss or consequence. In the event of any doubt about any investment, recipients should contact their own investment, legal and/or tax advisers to seek advice regarding the appropriateness of investing. Some of the investments mentioned in this publication may not be readily liquid investments. Consequently it may be difficult to sell or realise such investments. The past is not necessarily a guide to future performance of an investment. The value of investments and the income derived from them may fall as well as rise and investors may not get back the amount invested. Some investments discussed in this publication may have a high level of volatility. High volatility investments may experience sudden and large falls in their value which may cause losses. International investing includes risks related to political and economic uncertainties of foreign countries, as well as currency risk.

To the extent permitted by applicable law, no liability whatsoever is accepted for any direct or consequential loss, damages, costs or prejudices whatsoever arising from the use of this publication or its contents.

#### **Country and region disclosures**

**United Kingdom**: This document is for persons who are Eligible Counterparties or Professional Clients only and is exempt from the general restriction in section 21 of the Financial Services and Markets Act 2000 on the communication of invitations or inducements to engage in investment activity on the grounds that it is being distributed in the United Kingdom only to persons of a kind described in Articles 19(5) (Investment professionals) and 49(2) (High net worth companies, unincorporated associations, etc.) of the Financial Services and Markets Act 2000 (Financial Promotion) Order 2005 (as amended). It is not intended to be distributed or passed on, directly or indirectly, to any other class of persons. Any investment to which this document relates is available only to such persons, and other classes of person should not rely on this document.

United States: This communication is only intended for, and will only be distributed to, persons residing in any jurisdictions where such distribution or availability would not be contrary to local law or regulation. This communication must not be acted upon or relied on by persons in any jurisdiction other than in accordance with local law or regulation and where such person is an investment professional with the requisite sophistication to understand an investment in such securities of the type communicated and assume the risks associated therewith.

This communication is confidential and is intended solely for the addressee. It is not to be forwarded to any other person or copied without the permission of the sender. This communication is provided for information only. It is not a personal recommendation or an offer to sell or a solicitation to buy the securities mentioned. Investors should obtain independent professional advice before making an investment.

Notice to U.S. Investors: This material is not for distribution in the United States, except to "major US institutional investors" as defined in SEC Rule 15a-6 ("Rule 15a-6"). KEPLER CHEUVREUX has entered into a 15a-6 Agreement with Kepler Capital Markets, Inc. ("KCM, Inc.") which enables this report to be furnished to certain U.S. recipients in reliance on Rule 15a-6 through KCM, Inc.

Each U.S. recipient of this report represents and agrees, by virtue of its acceptance thereof, that it is a "major U.S. institutional investor" (as such term is defined in Rule 15a-6) and that it understands the risks involved in executing transactions in such securities. Any U.S. recipient of this report that wishes to discuss or receive additional information regarding any security or issuer mentioned herein, or engage in any transaction to purchase or sell or solicit or offer the purchase or sale of such securities, should contact a registered representative of KCM, Inc.

KCM, Inc. is a broker-dealer registered with the Securities and Exchange Commission ("SEC") under the U.S. Securities Exchange Act of 1934, as amended, Member of the Financial Industry Regulatory Authority ("FINRA") and Member of the Securities Investor Protection Corporation ("SIPC"). Pursuant to SEC Rule 15a-6, you must contact a Registered Representative of KCM, Inc. if you are seeking to execute a transaction in the securities discussed in this report. You can reach KCM, Inc. at Tower 49, 12 East 49th Street, Floor 36, New York, NY 10017, Compliance Department (212) 710-7625; Operations Department (212) 710-7606; Trading Desk (212) 710-7602. Further information is also available at www.keplercheuvreux.com. You may obtain information about SIPC, including the SIPC brochure, by contacting SIPC directly at 202-371-8300; website: http://www.sipc.org/.

KCM, Inc. is a wholly owned subsidiary of KEPLER CHEUVREUX. KEPLER CHEUVREUX, registered on the Paris Register of Companies with the number 413 064 841 (1997 B 10253), whose registered office is located at 112 avenue Kléber, 75016 Paris, is authorised and regulated by both Autorité de Contrôle Prudentiel (ACP) and Autorité des Marchés Financiers (AMF).

Nothing herein excludes or restricts any duty or liability to a customer that KCM, Inc. may have under applicable law. Investment products provided by or through KCM, Inc. are not insured by the Federal Deposit Insurance Corporation and are not deposits or other obligations of any insured depository institution, may lose value and are not guaranteed by the entity that published the research as disclosed on the front page and are not guaranteed by KCM, Inc.

Investing in non-U.S. Securities may entail certain risks. The securities referred to in this report and non-U.S. issuers may not be registered under the U.S. Securities Act of 1933, as amended, and the issuer of such securities may not be subject to U.S. reporting and/or other requirements. Rule 144A securities may be offered or sold only to persons in the U.S. who are Qualified Institutional Buyers within the meaning of Rule 144A under the Securities Act. The information available about non-U.S. companies may not be limited, and non-U.S. companies are generally not subject to the same uniform auditing and reporting standards as U.S. companies. Securities of some non-U.S. companies may not be as

liquid as securities of comparable U.S. companies. Securities discussed herein may be rated below investment grade and should therefore only be considered for inclusion in accounts qualified for speculative investment.

Analysts employed by KEPLER CHEUVREUX SA, a non-U.S. broker-dealer, are not required to take the FINRA analyst exam. The information contained in this report is intended solely for certain "major U.S. institutional investors" and may not be used or relied upon by any other person for any purpose. Such information is provided for informational purposes only and does not constitute a solicitation to buy or an offer to sell any securities under the Securities Act of 1933, as amended, or under any other U.S. federal or state securities laws, rules or regulations. The investment opportunities discussed in this report may be unsuitable for certain investors depending on their specific investment objectives, risk tolerance and financial position.

In jurisdictions where KCM, Inc. is not registered or licensed to trade in securities, or other financial products, transactions may be executed only in accordance with applicable law and legislation, which may vary from jurisdiction to jurisdiction and which may require that a transaction be made in accordance with applicable exemptions from registration or licensing requirements.

The information in this publication is based on sources believed to be reliable, but KCM, Inc. does not make any representation with respect to its completeness or accuracy. All opinions expressed herein reflect the author's judgment at the original time of publication, without regard to the date on which you may receive such information, and are subject to change without notice.

KCM, Inc. and/or its affiliates may have issued other reports that are inconsistent with, and reach different conclusions from, the information presented in this report. These publications reflect the different assumptions, views and analytical methods of the analysts who prepared them. Past performance should not be taken as an indication or guarantee of future performance, and no representation or warranty, express or implied, is provided in relation to future performance.

KCM, Inc. and any company affiliated with it may, with respect to any securities discussed herein: (a) take a long or short position and buy or sell such securities; (b) act as investment and/or commercial bankers for issuers of such securities; (c) act as market makers for such securities; (d) serve on the board of any issuer of such securities; and (e) act as paid consultant or advisor to any issuer. The information contained herein may include forward-looking statements within the meaning of U.S. federal securities laws that are subject to risks and uncertainties. Factors that could cause a company's actual results and financial condition to differ from expectations include, without limitation: political uncertainty, changes in general economic conditions that adversely affect the level of demand for the company's products or services, changes in foreign exchange markets, changes in international and domestic financial markets and in the competitive environment, and other factors relating to the foregoing. All forward-looking statements contained in this report are qualified in their entirety by this cautionary statement.

France: This publication is issued and distributed in accordance with legal or regulatory requirements relating to independent investment research, as defined under Article 36 of the EU delegated regulation n°565/2017.

Germany: This report must not be distributed to persons who are retail clients in the meaning of Sec. 67 para. 3 of the German Securities Trading Act (Wertpapierhandelsgesetz – "WpHG"). This report may be amended, supplemented or updated in such manner and as frequently as the author deems.

**Italy**: This document is issued by KEPLER CHEUVREUX Milan branch, authorised in France by the Autorité des Marchés Financiers (AMF) and the Autorité de Contrôle Prudentiel (ACP) and registered in Italy by the Commissione Nazionale per le Società e la Borsa (CONSOB) and is distributed by KEPLER CHEUVREUX. This document is for Eligible Counterparties or Professional Clients only as defined by the CONSOB Regulation 16190/2007 (art. 26 and art. 58). Other classes of persons should not rely on this document. Reports on issuers of financial instruments listed by Article 180, paragraph 1, letter a) of the Italian Consolidated Act on Financial Services (Legislative Decree No. 58 of 24/2/1998, as amended from time to time) must comply with the requirements envisaged by articles 69 to 69-novies of CONSOB Regulation 11971/1999. According to these provisions KEPLER CHEUVREUX warns on the significant interests of KEPLER CHEUVREUX in indicated in Annex 1 hereof, confirms that there are not significant financial interests of KEPLER CHEUVREUX in relation to the securities object of this report as well as other circumstance or relationship with the issuer of the securities object of this report (including but not limited to conflict of interest, significant shareholdings held in or by the issuer and other significant interests held by KEPLER CHEUVREUX or other entities on controlling or subject to control by KEPLER CHEUVREUX in relation to the issuer which may affect the impartiality of this document]. Equities discussed herein are covered on a continuous basis with regular reports at results release. Reports are released on the date shown on cover and distributed via print and email. KEPLER CHEUVREUX branch di Milano analysts is not affiliated with any professional groups or organisations. All estimates are by KEPLER CHEUVREUX unless otherwise stated.

**Spain**: This document is only intended for persons who are Eligible Counterparties or Professional Clients within the meaning of Article 78bis and Article 78ter of the Spanish Securities Market Act. It is not intended to be distributed or passed on, directly or indirectly, to any other class of persons. This report has been issued by KEPLER CHEUVREUX Sucursal en España registered in Spain by the Comisión Nacional del Mercado de Valores (CNMV) in the foreign investments firms registry and it has been distributed in Spain by it or by KEPLER CHEUVREUX authorised and regulated by both Autorité de Contrôle Prudentiel and Autorité des Marchés Financiers. There is no obligation to either register or file any report or any supplemental documentation or information with the CNMV. In accordance with the Spanish Securities Market Law (Ley del Mercado de Valores), there is no need for the CNMV to verify, authorise or carry out a compliance review of this document or related documentation, and no information needs to be provided.

Switzerland: This publication is intended to be distributed to professional investors in circumstances such that there is no public offer. This publication does not constitute a prospectus within the meaning of Articles 652a and 1156 of the Swiss Code of Obligations.

**Canada**: The information contained herein is not, and under no circumstances is to be construed as, a prospectus, an advertisement, a public offering, an offer to sell securities described herein, in Canada or any province or territory thereof. Any offer or sale of the securities described herein in Canada will be made only under an exemption from the requirements to file a prospectus with the relevant Canadian securities regulators and only by a dealer properly registered under applicable securities laws or, alternatively, pursuant to an exemption from the dealer registration requirement in the relevant province or territory of Canada in which such offer or sale is made. Under no circumstances is the information contained herein to be construed as investment advice in any province or territory of Canada and is not tailored to the needs of the recipient. In Canada, the information contained herein is intended solely for distribution to Permitted Clients (as such term is defined in National Instrument 31-103) with whom Kepler Capital Markets, inc. deals pursuant to the international dealer exemption. To the extent that the information contained herein references securities of an issuer incorporated, formed or created under the laws of Canada or a province or territory of Canada, any trades in such securities may not be conducted through Kepler Capital Markets, inc. No securities commission or similar regulatory authority in Canada has reviewed or in any way passed upon these materials, the information contained herein.

Other countries: Laws and regulations of other countries may also restrict the distribution of this report. Persons in possession of this document should inform themselves about possible legal restrictions and observe them accordingly.

None of the material, nor its content may be altered in anyway, transmitted to, copied or distributed to any other party, in whole or in part, unless otherwise agreed with KEPLER CHEUVREUX in writing.

Copyright © KEPLER CHEUVREUX. All rights reserved.

# Local insight, European scale.



#### Europe

Amsterdam Kepler Cheuvreux Benelux Johannes Vermeerstraat 9 1071 DK Amsterdam +31 20 563 2365

 Brussels Kepler Cheuvreux Belgium Rogier Tower Place Rogier 11 1210 Brussels
+32 11 491460

> Frankfurt Kepler Cheuvreux Germany Taunusanlage 19 60325 Frankfurt +49 69 756 960

Geneva Kepler Cheuvreux SA Avenue Perdtemps 23, 1260 Nyon Switzerland +41 22361 5151 London Kepler Cheuvreux UK 5th Floor 95 Gresham Street London EC2V 7NA +44 20 7621 5100

#### Madrid Kepler Cheuvreux Espana Paseo de la Castellana, 52 28046 Madrid +34 914 36 5100

Milan Kepler Cheuvreux Italia Via C. Cornaggia 10 20123 Milan +39 02 8550 7201

> Oslo Kepler Cheuvreux Norway Munkedamsveien 59B 0270 Oslo +47 23 13 9080

Paris
Kepler Cheuvreux France
112 Avenue Kleber
75016 Paris
+33 1 53 65 35 00

Stockholm Kepler Cheuvreux Sweden Malmskillnadsgatan 23 11157 Stockholm +46 8 723 51 00

Vienna

Kepler Cheuvreux Austria Schottenring 16/2 1010 Vienna +43 1 537 124 147

Zurich

Kepler Cheuvreux Switzerland Stadelhoferstrasse 22 8001 Zurich **+41 43 333 66 66** 

### **North America**



